



COMPANION Achievement Class

Youth Ministries Department of the Seventh-day Adventist® Church

Curriculum Requirements & **Developed Resources**





Companion Contents / Requirement Sheet

GENERAL (pgs. 5-14)

Requirement	(√)	Date	Signature
1. Be 11 years old or in Year 7, or its equivalent.			
2. Be an active member of the Pathfinder Club.			
3. Learn or review the meaning of the Pathfinder Pledge and illustrate its meaning in an interesting way: i.e. role play, panel discussion, essay, or prepare a project of your choice.			
4. Read the book <i>The Happy Path</i> or similar book on the Pledge and Law if not previously read			
5. Have a current Book Club Certificate and write at least a paragraph of review on all FOUR books. (See Book Club Requirements)			

SPIRITUAL DISCOVERY (pgs. 15-22)

Requirement	(√)	Date	Signature
1. Memorise the New Testament books and know the four areas into which			
the books are grouped. Demonstrate your ability to find any given book.			
2. Hold a current memory gem certificate. (See Companion memory Gems)			

Requirement	()	Date	Signature
3. Choose in consultation with your leader one of the following areas.			
a. One of Christ's Parables			
b. One of Christ's Miracles			
c. Sermon on the Mount			
d. Second Advent Sermon and			

Show your knowledge of what Christ taught in one of the following ways:

a. Group discussion with your leader.		
b. Giving a talk/presentation at AJY's/AYS/Sabbath School		
c. Writing an essay.		
d. Making a series of pictures, charts or models.		
e. Writing a poem or song.		
f. Dramatisation in a Sabbath School/AYS service or at Pathfinder		
Club.		

Requirement	(1)	Date	Signature
4a. Read the gospels Matthew in any translation.			
4b. Read the gospels Mark in any translation.			
4c. Commit to memory any two of the following:			1
i. Beatitude Matthew 5:3-12			
ii. Lord's Prayer Matthew 6:9-13			
iii. Christ's Return Matthew 24:4-7, 11-14			
iv. Gospel Commission Matthew 28:18-20			



Companion Contents / Requirement Sheet

SERVING OTHERS

(pgs. 23-24)

Requirement	(√)	Date	Signature
1. By consultation with your leader, work out ways to spend at least two hours in the community demonstrating in a real consistent manner, real companionship to someone else.			
2. Spend at least half a day participating in a project that will benefit the community or your church.			

FRIENDSHIP DEVELOPMENT

(pg. 25)

Requirement	()	Date	Signature
1. Discuss the principle and demonstrate the meaning of respect for people			
of different cultures and gender.			

HEALTH AND FITNESS

(pgs. 26-30)

Requirement	()	Date	Signature
1. Memorise and explain 1 Corinthians 9:24-27			
2. Discuss with your leader physical fitness and regular exercise as they relate to healthful living.			
3. Learn about the detrimental effects of smoking on health and fitness, and write your own pledge of commitment to abstaining from the use of tobacco.			
4. Complete the Advance Beginners Swimming Honour			

ORGANIZATION AND LEADERSHIP DEVELOPMENT

(pgs. 31-32)

Requirement	(✓)	Date	Signature
1. Plan and lead a devotional service for your group.			
2. Help your unit or club plan a special club event such as Investiture, Party, Hike or Overnight Camp Out.			

NATURE STUDY (pgs. 33-36)

Requirement	(^)	Date	Signature
1. Participate in nature games OR participate in a one-hour nature walk.			
2. Complete one of the following honours: Amphibians, Birds, Livestock, Poultry, Reptiles, Shells, Trees, Shrubs.			
3. Review the study of creation, and keep a seven day log of your personal observations from nature in which each focuses on those that are created on that day.			



Companion Contents / Requirement Sheet

OUTDOOR LIFE

(pgs. 37-45)

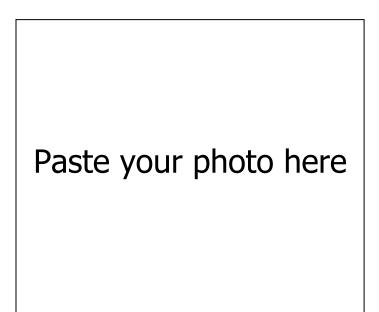
Requirement	(√)	Date	Signature
1. Find the eight general directions without the aid of a compass.			
2a. Participate in a two-night campout.			
2b. Know at least six points relative to the selection of a campsite			
 3. Learn or review the Friend knots. Tie and know the practical use of the following knots: Sheet Bend Sheepshank Fisherman's Knot Timber Hitch Taut Line Hitch 			
Learn 3 basic lashings.			
4. Pass a test in Companion First Aid.			

LIFESTYLE ENRICHMENT (pg 46)

Requirement	(*)	Date	Signature
1. Complete one Honour in Arts and Crafts not previously earned.			



Personal Details



My Name is.....

My Address is

Email address.....

My Date of Birth is

I am years old.

I confirm that I am an **ACTIVE MEMBER** of my Pathfinder Club. I make regular financial contributions and I have participated in at least 75% of club activities. Club Member Signature _____ Date_____ Pathfinder Leader Signature _____ Date_____

Pathfinder Aim

The Advent Message to All the World in My Generation.

Pathfinder Motto

"The Love of Christ Constrains Me"

Pathfinder Pledge

By the grace of God, I will be pure, I will be kind, I will be true I will keep the Pathfinder Law I will be a servant of God I will be a friend of man

Meaning of the pledge:

By the grace of God.

Only as we rely on God to help us can we do His will.

I will be pure

I will fill my mind with everything that is right and true and spend time in activities that will build a strong, clean character.

I will be kind

I will not only be considerate and kind to my fellow men, but also to all of God's creation.

I will be true

I will be honest and upright in study, work, and play; and can always be counted upon to do my very best.

I will keep the Pathfinder Law

I will seek to understand the meaning of the Law and will strive to live up to its spirit, realizing that obedience to law is essential in any organization.

I will be a servant of God

I will pledge myself to serve God first, last, and best in everything I am called upon to be or do.

I will be a friend to man

I will live to bless others and do unto them as I would have them do unto me.

Pathfinder Law

The Pathfinder Law is for me to:

Keep the morning watch Do my honest part Care for my body Keep a level eye Be courteous and obedient Walk softly in the sanctuary Keep a song in my heart Go on God's errands

Meaning of the Law:

Keep the Morning Watch.

I will have prayer and personal Bible Study each day.

Do my honest part.

By the power of God, I will help others and do my duty and my honest share wherever may be.

Care for my body.

I will be temperate in all things and strive to reach a high standard of physical fitness.

Keep a level eye.

I will not lie, cheat, or deceive and will despise dirty talk or evil thinking.

Be courteous and obedient.

I will be kind and thoughtful of others, reflecting the love of Jesus in all my association with others.

Walk softly in the sanctuary.

In any devotional exercise I will be quiet, prayerful, and reverent.

Keep a song in my heart.

I will be cheerful and happy and let the influence of my life be as sunshine to others.

Go on God's errands.

I will always be ready to share my faith and go about doing good as did Jesus.

Learn or Review the Meaning of the Pathfinder Pledge




You will need to have a discussion with your class teacher


Illustrate of the Pathfinder **Pledge** in an interesting way i.e. drawing, painting, cutting out pictures, role-play/skit, poem etc.



Read The Book 'The Happy Path' or similar book or activity on the Pathfinder Pledge and Law, if not previously read

You can borrow this from the church library or download online or see your class teacher





BOOK CLUB CERTIFICATE

[Compulsory Requirement]



- 1. Pathfinders are to read a minimum of 4 books every year. One book must be from each of the following categories:
 - a) Missions
 - b) Autobiography
 - c) Nature of Science
 - d) One book of personal choice (excluding fiction e.g novels, etc)
- 2. Juniors are to read a minimum of 40 pages.
- 3. Teens are to read a minimum of 80 pages.
- 4. Pathfinders must inform their Club Leaders/Counsellors about the choice of books <u>BEFORE</u> commencing to read so that the category of book and suitability can be decided upon. Club Leaders may choose to have a collection of books as reference but Pathfinders may have books at home that will fall into the categories listed above.
- 5. Upon completion, Pathfinders must prepare a summary of what they have read to include:
 - Title of Book
 - Author
 - Publisher and Year Published
 - Paraphrased, bulleted points or outline of main events or ideas.
- 6. Reports should be a minimum of 80 words for Juniors and 120 words for Teens, completed in their own time.
- 7. The Pathfinder and the Club Leader/Counsellor must date and sign each completed Book Club Certificate Report (sample Report in Leaders Book – copy as required).
- 8. The completed work must be kept in the Pathfinder's folder for inspection at the Evaluation Day.



Name Age
Book Title
Book Category Date(s) Read
Author ISBN No
Publisher Year Published
Report:
-
/
Signed: Date:
[Pathfinder]
Signed:



Name Age
Book Title
Book Category Date(s) Read
Author ISBN No
Publisher Year Published
Report:
-
Signed:
Signed:

Book Club Certificate – Report Form

Name Age
Book Title
Book Category Date(s) Read
Author ISBN No
Publisher Year Published
Report:
/
Signed: Date:
Signed:Date: [Club Leader/Counsellor]

Book Club Certificate – Report Form


Name Age
Book Title
Book Category Date(s) Read
Author ISBN No
Publisher Year Published
Report:
_
/
Signed: Date:
Signed:



Spiritual Discovery

The purpose of the Spiritual Discovery section is to familiarize the junior with the New Testament and to help him to understand the meaning of some of Christ's teachings.

1. Memorise the New Testament books and know the four areas into which the books are grouped. Demonstrate your ability to find any given book.



Learn the Books of the Bible to Music

Happy Songs for Boys and Girls, No. 115. Available from ABC. Or the following books of the Bible can be sung to the melody of *Battle Hymn of the Republic.*



Verse 1

Gen-es-is & Ex-od-us, Le-vit-ic-us & Num-bers, Deut-er-on-omy, Josh-ua, Jud-ges, Ruth & Samuel. Kings, Chronicles, Ez-ra, Neh-em-i-ah, Es-ther, Job, Psalms. Pro-verbs, Ec-clesi-as-tes.

Verse 2

Song of Solomon, I-sai-ah, Jer-e-mi-ah, Lam-en-ta-tion, Ezek-iel, Dan-iel, Hose-a, Jo-el, Am-os, Oba-diah. Jo-nah, Mi-cah, Na-hum, Hab-ak-kuk & Zeph-an-I-ah, Hag-gai, Zech-ariah, Mal-a-chi.

Verse 3

Matthew, Mark, Luke, John, Acts, Ro-mans, Cor-in-thi-ans, Gal-atians, Ephesians, Phil-ippians, Col-oss-ians, Thes-sa-Io-ni-ans, Tim-othy, Ti-tus, Phil-emon, He-brews, James & Pe-ter. John, Jude, Rev-e-Ia-tion.

Method of Testing

- 1. Be able to repeat the books in order, **OR**
- 2. The leader conducts a Bible Drill game in which the Companion is required to find 15 New Testament books in two minutes.

- 1. Memory Chart
- 2. Media Report
- 3. Bible Sword Drill
- 4. Learn the Books of the Bible to Music
- 5. Book Shelves

See pages 13-16 of the Companions Manuel for detailed explanation of each of the above methods

I memorised the New Testament Books on	(Date). 🕰
I know the 4 areas into which the books are grouped	(Date)
I demonstrated my ability to find any given book on	(Date)

2. Hold a current Memory Gem Certificate





You will need a **BIBLE** for this requirement.

Memorise 7 bible texts – **ONE** form each of the seven categories below for each class. (You may use whichever version of scripture you wish)

COMPANION CLASS						
I. GREAT PASSAGES II. SALVATION		I	III. RELATIONSHIPS			
1. 2. 3. 4. 5.	Psalms 119:11 Isaiah 43:12 Matthew 28:19.20 Luke 5:15 Option	1. 2. 3. 4. 5. 6	John 1:1-3,14 Luke 19:10 Psalms 103:10-12 Isaiah 53:5 Ephesians 3:20,21 Option	2 3 4 5	1. Isaiah 1:18 2. John 1:12,13 3. I Timothy 6:6-8 4. I John 3:17 5. Acts 17:26,27 6. Option	
IV. DOCTRINE V. PRAYER		V	VI. PROMISES/PRAISE			
1. 2. 3. 4.	Ephesians 1:8-10 Deuteronomy 6:5 Acts 2:38 Option	1. 2. 3. 4. 5.	Psalms 34:3,4 Matthew 6:6 I Peter 1:3 I John 4:7 Option	2 3 4 5	I. Psalms 56:35,3 2. Psalms 37:3 3. Isaiah 35:10 4. James 4: 7,8 5. I John 2:17 5. Option	
VII. BEHAVIOUR						
1. 3. 5.	I Samuel 15:22 I Thessalonians 5:15 Luke 2:51.52	2. Romans 12:12 4. Ecclesiastes 9:5-10 6. Option				

Write your 7 chosen bible texts below:

1. Great Passages	Signature
2. Salvation	
3. Doctrine	Signature
4. Prayer	Signature
5. Relationships	Signature
6. Behaviour	Signature
7. Promises/Praise	Signature



Write a brief explanation of each Text Memorised in the box.

1. Great Passages Text:	2. Salvation Text:	3. Doctrine Text:		
4. Prayer Txt:	5. Relationships Text:	6. Behaviour Text:		
7. Promises/Praise Text:				



.....

3a. Choose in consultation with your leader ONE of the following:



You will need a **BIBLE** for this requirement.

- a. One of Christ's parables
- b. One of Christ's miracles
- c. Sermon on the Mount
- d. Second Advent sermon

3b. And show your knowledge of what Christ taught in <u>ONE</u> of the following methods and write as appropriate in the space below:

- a. Group discussion with your leader
- b. Giving a talk at the Pathfinder Club
- c. Writing an essay
- d. Making a series of pictures, charts and models
- e. Writing a poem or song

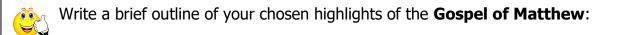
Title	of	Chosen	Area:
-------	----	--------	-------

Report on the discussion, group activity or talk:

4. a) Read the gospels of Matthew and Mark in any translation:



You will need a **BIBLE** for this requirement.





You can also show evidence by creating a PowerPoint presentation, writing a poem, designing a poster and putting on a presentation or performance.



Write a brief outline of your chosen highlights of the **Gospel of Mark**:



You can also show evidence by creating a PowerPoint presentation, writing a poem, designing a poster and putting on a presentation or performance.

4. b) Commit to memory any <u>two</u> of the following:



You will need a **BIBLE** for this requirement.



- a. Beatitudes Matthew 5:3-12
- b. Lord's Prayer Matthew 6:9-13
- c. Christ's Return Matthew 24:4-7, 11-14
- d. Gospel Commission Matthew 28:18-20

Write your 2 chosen bible texts below with a summary of your discussion:

1._____

2.

Serving Others



The purpose of the Service section is to continue to provide opportunity for the Companion class to experience the joy and happiness of serving others.

1. By consultation with your leader, work out ways to spend at least two hours in your community demonstrating in a consistent manner, real companionship to someone else.



You will need to speak your COMMUNITY SERVICE leader in church for this requirement and participate in one of their planned activities.

Write a summary report of the practical companionship you gave to the person. *Describe the effect or result of your activity on the person/s you shared with and describe how much you enjoyed this activity, if you learned anything, and if it was worthwhile.*





2. Spend at least one half day participating in a project that will benefit the community or your church.

F.

Summarise your participation below:

This could be any program including AYS, Sabbath School, Children's Day or a Community Program or the Hyland House annual school fete.

Title of the Community/Church Project:		
Write a brief report on the project and describe how it benefited the Community/Church.		

Some suggested activities:



1. Discuss the principle and demonstrate the meaning of respect for people of different cultures and gender.

 Invite a foreigner to participate in a panel or special presentation. Evaluate the practicality of the Golden Rule. How do TV programs strengthen or weaken respect for others? Role play positive relationships. 				
Write a summary of your discussion/outline in this space:				
Describe how you demonstrate respect for people of different cultures:				
Describe how you demonstrate respect for both genders:				

Health and Fitness



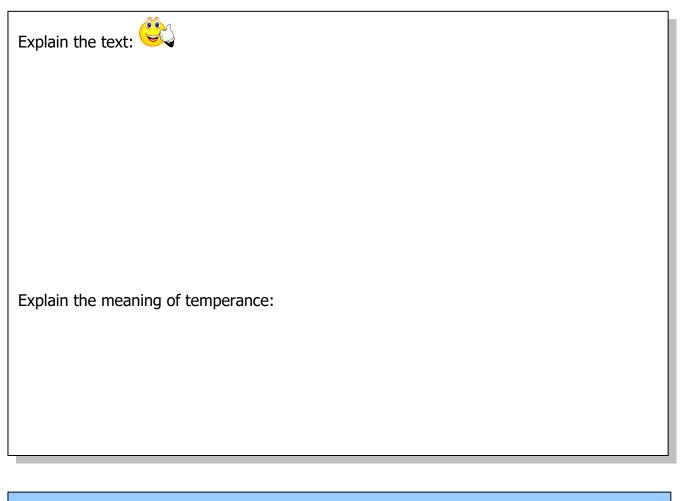
The purpose of this section is to create an awareness that the body is the temple of God and to learn the harmful effects of smoking on health and fitness.


1. Memorise and Explain 1 Corinthians 9:24-27

1 Corinthians 9:24-27 (New International Version)

24Do you not know that in a race all the runners run, but only one gets the prize? Run in such a way as to get the prize.

25Everyone who competes in the games goes into strict training. They do it to get a crown that will not last; but we do it to get a crown that will last forever. **26**Therefore I do not run like a man running aimlessly; I do not fight like a man beating the air. **27**No, I beat my body and make it my slave so that after I have preached to others, I myself will not be disqualified for the prize.





Method of Testing Memorization of 1 Cor. 9:24-27, and explanation of the meaning of "temperance."

2. Discuss with your leader physical fitness and regular exercise as they relate to healthful living.



Work completed in this section can be used to fulfill requirement for the Physical Fitness Honour.

Write a summary of your discussion and activities in this space:

2. Learn about the detrimental effects of smoking on the human body.



View a Video /DVD /Powerpoint Presentation about the effect of smoking on the body.

Write a summary of your discussion in this space:



Please insert any work sheets used for the class discussion or with the presentation on alcohol as supporting evidence of this requirement.



4. Complete the Physical Fitness Honour

- 1. List ten benefits of being physically fit.
- 2. Know how the following help to achieve a balance for your body:
- a. Exercise b. Proper eating
- c. Emotional stability
- 3. Define the following exercises:
- a. Isometric
- c. Isokinetic
- e. Aerobic
- 4. Know the meaning of the principles involved in the following exercise program:
- a. Warm upb. Aerobic exercisesc. Cool downd. Calisthenics
- 5. Know how to determine your heart rate at rest and after exercise.

6. Know how to determine the minimum rate at which your heart should be beating to obtain the best aerobic conditioning effect.

b. Isotonic

d. Anaerobic

7. Using the four steps given in requirement 4, do a regular exercise program at least four times a week for three months. Keep a chart of the following:

- a. Type of warm-up exercises performed b. Type of aerobic exercises performed
- c. How long aerobic exercises were performed d. Type of calisthenics performed

For each exercise period, maintain the minimum heart rate determined in requirement 7 for a period of at least 20 minutes.

Skill Level 2

I completed the Physical Fitness Honour on:	_ (Date)
Name & Signature of Teacher:	



Please insert completed Honour Requirements and any other supporting evidence i.e. photos.



Organisation and Leadership Development



1. Plan and lead a devotional service for your group.



Consider the following potential times for devotionals:

- 1. Start of each Pathfinder Meeting
- 2. AJY Society Meeting
- 3. Vespers at church
- 4. At close of Sabbath while on a hike
- 5. On campouts-morning, evening.

Write your PLAN and then summarise what took place:

2. Help your class or club plan a special activity such as a party, hike, or overnight campout.

- a. Meeting place, date and time
- b. Party theme and decoration needs
- c. Who will be invited to attend?
- d. Games to be played
- e. Food preparation and service

 \mathcal{C} Write the PLAN and then a summary of what took place:

Event: _____



The purpose of this section is to introduce the Companion to the thrill of discovering God's Book of Nature and to develop a sense of accomplishment by completing Pathfinder Honours.

1. Participate in nature games or in a one-hour nature walk.



Describe your one-hour walk & draw the nature objects seen / or summarise what took place during the nature games in the space below:



2. Complete <u>ONE of the following honours:</u> Amphibians, Birds, Domestic Animals, Poultry, Reptiles, Shells, Shrubs or Trees.

AMPHIBIANS	DOMESTIC ANIMALS	BIRDS	POULTRY	
Company of the second				
REPTILES	SHELLS	SHRUBS	TREES	
The Honour I compl	eted is:		_ (Date)	
Name and Signature	e of Teacher			

Please insert completed Honour Requirements and any other supporting evidence i.e. photos.

3. Review the story of creation, and keep a 7 -day outdoor log of your personal observations from nature in which each day focuses on those that were created on that day.

Your teacher will have a discussion with you about the creation story. Summarise your discussion / findings below:

Day 1:	

Day 2:	

Day 3:	

Day 4:	
Day 5:	
Day 6:	
 Day 6:	
 Day 6:	
Day 6:	
Day 6:	
Day 6:	
Day 6:	
Day 6:	
Day 6:	
Day 6:	
Day 6:	
Day 6:	

Outdoor Life

The purpose of this section is to have the Companions continue developing their outdoor living and safety skills.



1	2
3	4
5	6
7	8
I found the 8 general directions by using (me	ethod):
Give a brief description: the Activity:	



2. Participate in a two-night CAMP OUT. Describe six points of a good campsite.

Date	of	Cam	p-Out:	
Date	UI.	Cam	p-Out.	



Show plans of all aspects of the camp programme and give a report of the Camp Out:

The 6 points of a good campsite are:	
1.	
2.	
3.	
4	
4.	
5.	
6.	


3. Learn or review the Friend knots. Tie and know the practical use of the following knots: sheet bend, sheepshank, fisherman's knot, timber hitch, taut line hitch.



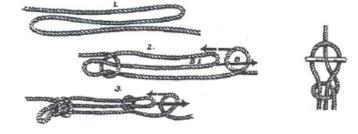
This requirement might also be addressed at the Annual Regional Camporee (SEC or BUC)

The Sheet Bend- This knot is used in bending the sheet to the clew of a sail. It is used also when tying two ropes of different thickness together.






The Sheepshank - This knot is valuable for taking up a slack when both ends of the rope are tied, or for strengthening a weakened rope. Gather up the amount to be shortened, then make a half hitch around each of the bends.



Practical Use:

Fisherman's Knot - Useful in tying together anything smooth and stiff, such as nylon fishing wire. It does not slip and is easily untied. Lay the two ropes parallel, then with the end of each tie an overhand knot about the other. Pull the two standing parts.



Practical Use:




Timber Hitch - Used in hauling timber and for commencing the diagonal lashing.

Taut Line Hitch - Used in tying tent rope to pegs. Pass rope around peg. Tie half hitch then tie second half hitch further up rope. Pass the round standing part once again locking rope into half hitch. A round turn on the peg may be added if desired.

Remember to review these knots continuously or they will be forgotten.



Practical Use:



Practical Use:

Learn three basic lashings. Identify them below:

1.			
2.			
3.			

4. Pass a test in Companion First Aid.



The completion of the Basic First Aid Honour will satisfy this Requirement.

Companion First Aid

First Aid is the emergency first care given to the sick or injured. The aims of first aid are:

- 1. Preserve Life
- 2. Promote Recovery
- 3. Prevent the injury or illness from becoming worse

THE RULES OF FIRST AID (Remember: "D A N G E R")

D Danger	Urgently assess the situation and beware of dangers to self, onlookers and victim.
A A.B.C.D.	of life-sustaining first aid. Act quickly and confidently to check: <i>A</i> irway - clear and tilt head back if necessary <i>B</i> reathing - restore if necessary <i>C</i> irculation - check pulse, control hemorrhage <i>D</i> egree of Consciousness - note cause, give treatment
N Never	leave an unconscious person - place in the coma position and check pulse and breathing regularly.
G Get	medical assistance when necessary.
E Examine	the patient for further injuries and treat according to severity.
R Reassure	the victim, handle him gently, and make arrangements to send patient to hospital, home, etc.
THE FIRST AIDER MU 1. History	IST BE ABLE TO ASSESS: The story behind the accident or illness
2. Signs	Difference from normal that can be detected - pallor, pulse, etc.
3. Symptom 4. Diagnosis 5. Treatment	Sensations described by the patient - thirst, pain, nausea. Making a decision as to what is the matter with the patient.

THE FIRST AIDER MUST KNOW HOW TO:

- 1. Take the pulse in the radial and carotid arteries
- 2. Measure the respiration rate
- 3. Take the temperature of

	İ		i [
	PULSE	RESPIRATION	TEMPERATURE
		RATE	
Adults	60-80/min	12-15/minute	98.6°F
			36.9°C
Chlldren	100/minute	15-20/minute	98.6°F
			36.9°C
Infants	120/minute	20-25/minute	98.6°F
			36.9°C

FIRST AID KIT

Avoid elaborate equipment and treatment. Remember this is "First Aid". Add to this basic list as local conditions indicate.

- 1 pair scissors. Surgical type with one round end.
- ✤ 1 pair tweezers. For removing splinters and handling non sticky dressings.
- Band Aids, safety pins, cotton wool.
- General Antiseptic. Do not use undiluted. 1 teaspoon to 300 mls of water.
- 1 roll ankle wrap 2.5 cm
- Bandages 4 triangular bandages (sufficient to cover most emergencies) 2 x 25 mm bandage; 2 x 50 mm bandages; 2 x 75 mm bandages; 2 x 75 mm or 100mm crepe bandages.
- Eye wash. Especially useful for chemicals, smoke, etc.
- Non stick dressing. Individual packs. Teflon or Tule Gras type.
- Syrup of Ipecacuanha, 100 mls.
- Methylated Spirits.
- ✤ 1 packet sterile gauze squares 5 cm x 5 cm.
- Calamine lotion.

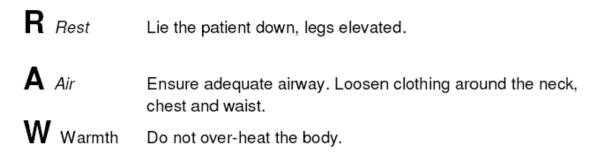
TREATMENT FOR SHOCK (Now called Circulatory Collapse)

This term refers to a condition met with in all medical emergencies. It is a state of collapse with a reduction of blood volume circulating to the brain and heart.

Shock is caused by loss of body fluid from bleeding, burns, vomiting or diarrhea, heart attack and poisoning, nervous reaction, and infection.

It is recognized by a cold clammy skin, rapid feeble pulse, rapid shallow breathing, and finally unconsciousness. The patient often feels faint or giddy, nauseated and maybe thirsty.

It is best handled by treating the cause as well as:



WOUNDS, BRUISES

A wound is a break in the skin allowing entry of germs or damage to deeper tissues.

Cuts of any kind are best treated by:

- Cleaning the surrounding area and the application of a mild antiseptic.
- Covering the wound with a suitable sterile dressing if available.
- If there are embedded objects, do not remove. Apply a ring pad or build up dressing to the area.
- Use gauze dressings direct on a wound, never cotton or wool.
- If stitches (sutures) appear necessary, they should be done as soon as possible. Medical advice regarding tetanus injections should be sought.

Bruises

A bruise is a minor hemorrhage into the tissues. It can be recognized by pain, swelling, discoloration, and tenderness. The best treatment is elevation, application of an evaporating dressing and the application of a firm bandage. To reduce swelling, evaporating dressing should be applied for 20 minutes. Ice packs, gel packs, water, may also be used, if correctly applied.

Bleeding

Bleeding (hemorrhage) is the loss of blood from the circulation causing reduced blood pressure (weak pulse) and reduced supply of oxygen.

Blood can be lost internally or externally.

External bleeding can be from Arteries (usually bright red and spurts out), Veins (usually darker red and pours out) and Capillaries (as in gravel rash, oozes out).

Treatment: Act quickly as blood loss aggravates shock. Stop the bleeding using direct pressure on the wound where appropriate. Bandage, using pad, ring pad, or build up dressing, and elevate the affected part. If bleeding persists after the application of a pad and bandage, add another pad and bandage firmly. Together with rest and elevation, this usually suffices. By resting the patient, we help to reduce blood pressure. Do not disturb clots.

Internal bleeding has all the usual signs of shock, plus the following:

- Severe thirst, restlessness, and air hunger.
- Bright frothy red blood coughed up, indicates bleeding from the lung.
- Blood vomited like coffee grounds, indicates bleeding in the area of the stomach.
- Rest the patient, and secure medical aid speedily.

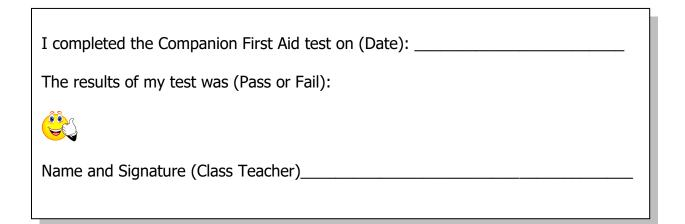
Control of Bleeding from Special Areas

Bleeding from the Nose. This can be serious if not stopped quickly. Sit patient with the head slightly forward. Loosen clothing around the neck, chest and waist. Instruct the patient not to blow through the nose. Instruct the patient to breathe through the mouth. Apply pressure to flap of nostril for at least ten minutes. Apply cold packs or wet towels to neck, forehead and bridge of nose.

Bleeding from Tooth Socket. Place a firm pad of gauze (not cotton or wool) over the socket and ask the patient to bite on it.


Bleeding from Palm of Hand.

- Place a dressing in the hand.
- Have the patient close hand firmly.
- Bandage the fist.
- Elevate in a triangular arm sling, and rest the patient.





1. Complete one honour in Arts and Crafts not previously earned.





Please insert completed Honour Requirements and any other supporting evidence i.e. photos.

		Date	Date Da	Date	Date	Date
	Plaster Craft	Cacti	Cattle Husbandry	Kites	Plumbing	
	Plastics	Cats	Dairvino	Knot Tving	Drinting	
	Pottery	Dog Care & Training	Flower Culture	Navioation	Radio	
Individual	Sculativian	Done	Fruit Growing	Crimtochor		
	Silk Screen Painting	Domestic Animals	Gardening	Orienteening Orithoor Leadership	Badio Flactronice	
	Silk Screen – Advanced	Ecology	Goat Husbandry	Outdoor L'ship –Advanced	Shoe Repair	
Honour	Soap Craft	Ecology Advanced	Horse Husbandry	Physical Fitness	Shorthand	
1	Soap Craft – Advanced	Edible Wild Plants	Pigeon Raising	Pioneering	Small Engines	
	Stamps	Environmental Conservation	Poultry Raising	Rock Climbing	Teaching	
Record	String Art	Ferns	Sheep Husbandry	Rock Climbing – Advanced	Typewriting	
1	Textile Painting	Fishes	Smali Fruit Growing	Rowing	Welding	
	Typewriting	Flowers	OUTREACH MINISTRIES	Sailing	Woodworking	
	Weaving	Flowers - Advanced	Adventure for Christ	Scuba Diving		
	Wood Carving	Fossils	Adventure for Christ Adv.	Scuba Diving – Advanced	ADRA HONOURS	
Date	Wood Handicraft		Christian Citizenship	Springboard Diving	Community Assessment	
ART & CRAFT HONOURS	HEALTH & SCIENCE HON	I. Geology	Christian Grooming/Manners	Beginners Swimming	Community Service	
Aeroplane Modelling	Basic Rescue	Geology – Advanced	Christian Storytelling	Beg. Swimming – Adv.	Crisis Intervention	
Basketry	Chemistry	Grasses	Family Life	Intermediate Swimming	Disaster Response	
Block Painting	CPR	House Plants	Junior Witness	Swimming	Hunger Relief	
Book-Keeping	First Aid - Basic	Insects	Junior Youth Leadership	Swimming – Advanced	Refugee Resettlement	
Bread Dough	First Aid – Standard	Insects – Advanced	Language Study	Track & Field	Rural Development	
Cake Decorating	First Aid – Advanced	Lichens/Liverworts/Mosses	Literature Evangelist	Tumbling & Balancing	Tutoring	
Candle Making	Health & Healing	Livestock	People of Other Lands	Tumbling & Bal – Adv.	Urban Development	
	Home Nursing	Mammais	Personal Evangelism	Water Skiing	D.O.E. AWARD	
Cross Stitch	Optics	Mammals – Advanced	Sign Language	Water Skiing – Advanced	Bronze	
	Physics	Marine Algae	Sign Language – Advanced	Wilderness Leadership	Silver	
Crochet – Advanced	Red Alert	Marine Invertebrates	Stewardship	W'ness L'ship – Advanced	Gold	
Coins (currency)	HOUSEHOLD ARTS	Marine Mammals	Temperance	Wilderness Living		
Decoupage	Baking	Moths & Butterflies	RECREATION HONOURS	Wind Surfing	OTHER HONOURS	
Drawing & Painting	Basic Sewing	Orchids	Archery	Winter Camping		
Felt Craft	Cooking	Poultry	Archery – Advanced	VOCATIONAL HONOURS	S	
Flower Arrangement	Cooking – Advanced	Reptiles	Backpacking	Accounting		
Glass Painting	Dressmaking	Rocks & Minerals	Camp Craft	Automobile Mechanic		
Knitting	Dressmaking – Advanced	Rocks & Minerals – Advanced	Camping Skills – I	Auto. Mech Adv.		
Knitting – Advanced	Food Drying	Sand	Camping Skills – II	Bible Evangelism		
Leather Craft	Food Freezing	Seeds	Camping Skills – III	Book-binding		
Leaurer Crait - Auvariced	Housekeeping	Seeds – Advanced	Camping Skills – IV	Book-keeping		
	Laundering	Shells	Canoeing	Carpentry		
Macrame Matal Craft	Nutrition	Shells – Advanced	Caving	Christian Salesmanship		
metal crait	NUTRIDON - Advanced	Shrubs	Caving – Advanced	Communications		
MODEL BOALS	Preserving	Small Mammai Pets	Community Water Safety	Communications – Adv.		
	Quilting	Spiders	Comm. Water Safety – Adv.	Computers		
Бu	Tailoring	Stars	Cycling	Computers – Advanced		
Model Rocketry	NATURE HONOURS	Stars - Advanced	Cycling – Advanced	Electricity		
Model Rocketry – Adv.	Amphibians	Weather	Down Hill Skiing	House Painting		
Music	Animal Tracking	Weather – Advanced	Drilling & Marching	Interior House Painting		
haft	Bird Pets	OUTDOOR INDUSTRIES	Fire Bldg & Camp Cookery	Journalism		
	Birds	Agriculture	Hiking	Masonry		
Photography	Birds – Advanced	Beekeeping	Horsemanship	Paper Hanging		Π